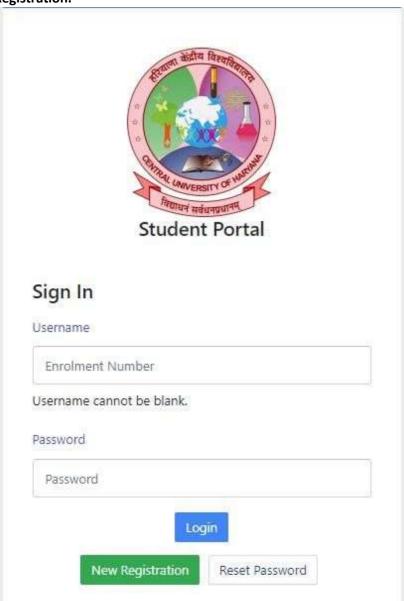
Standard Operating Procedure (SOP)

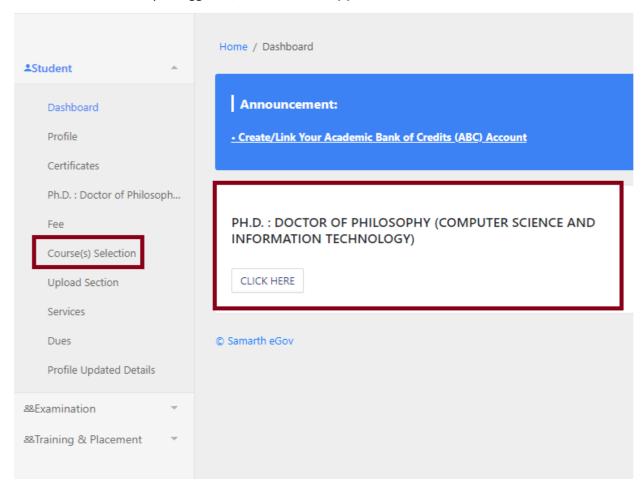
For

Submission of Examination Form on Samarth Portal (Pre Ph.D. Course Work)

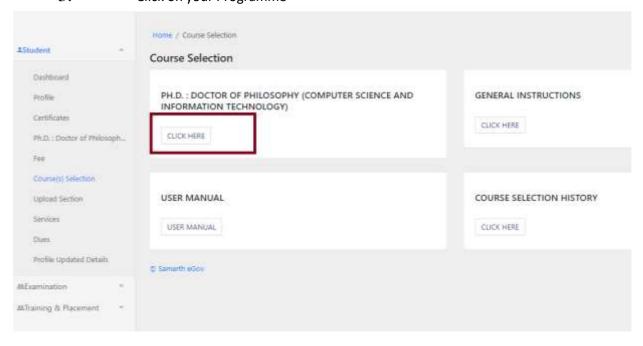
1. Students may click on https://cuh.samarth.edu.in/ and once you click on that link following window will appear. Student may login through User ID and Password already created by click on New Registration.



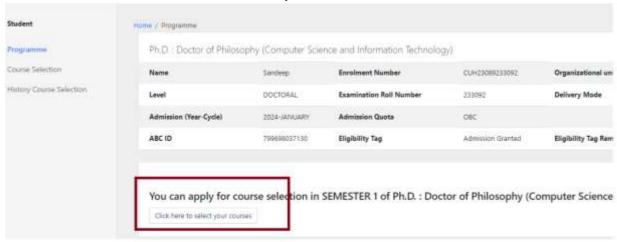
2. Once you logged in, click on "Course(s) Selection"



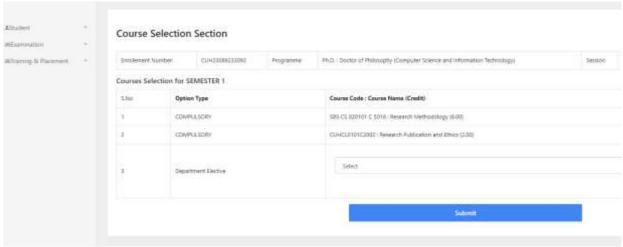
3. Click on your Programme



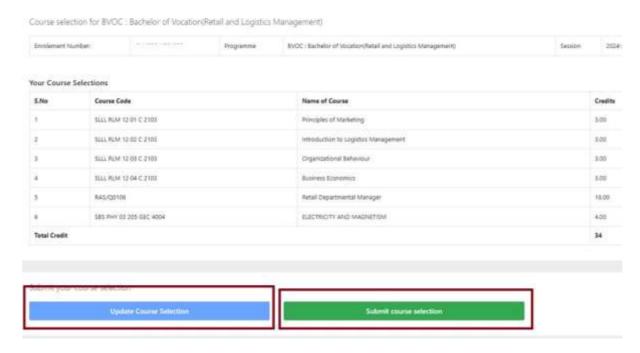
4. Click on "Click here to select your courses"



5. All the compulsory courses will be displayed on screen. Student is required to select Department Elective and General Elective and submit the courses opted.



6. Student may edit his/her opted course (if required) by clicking on "Update Course Selection". The final submission may be done on clicking on "Submit Course Selection". After final submission there will be no editing in opted courses.



7. After the finalization of courses, click on "Examination->Registration" and "CLICK HERE FOR EXAMINATION FORM". Then after submit the examination form.

